

20 23



FIRE-LINE PRODUCT GUIDE

ALL NEW PRODUCTS!



Introducing Titan Flow Control's game-changing line of UL-Listed fireline products specifically designed for enhanced safety, efficiency, and reliability. Our portfolio includes top-notch industrial strainers, butterfly valves, and check valves; all featuring grooved-end connections. Each product is UL-Listed and NSF approved; promising unparallelled performance and safety. Experience the evolution of industrial operations with Titan's innovative fireline products.

Each product in Titan's Fire-Line is UL listed.

The following standards are referenced in the design of Titan Flow Control, Inc's Fire-Line. Please contact a Titan Engineer with any questions about design requirements or specifications.

AWWA C606 Grooved and Shouldered Joints

API 598 Valve Inspection and Testing

MSS SP-25 Standard Marking System for Valves

MSS SP-55 Quality Standard for Valve Castings

Valves are designed to comply with MSS SP-67 Type II

Valves are tested to comply with MSS SP-67

Top flange drilling conform to ISO 5211

UL Subject 321 Pipeline Strainers

ULC / ORD-C 321 Pipeline Strainers (Canada)

AWWA C606 Grooved and Shouldered Joints

NSF/ASME 61 AND NSF/ASME 372

ASME/CAN/UL/ULC 312 Check Valves for Fire Protection. FM 1210 Swing Check

ASME/CAN/UL/ULC 1091 Butterfly valves for Fire Protection. FM 1112 Indicating Valves.

FM APPROVALS



Titan FCI boasts numerous FM approved designs. FM approved certification mark represents the highest standards in quality, technical integrity and performance.



FM approved products are subjected to a rigorous testing process in state-of-the-art facilities and laboratories.





WELD-FREE **QUICK-CONNECT ENDS**

FIRE-LINE PRODUCTS **KEY FEATURES**

GROOVED-END Y-TYPE STRAINER

(YS58G-UL)

- 2" to 12"
- 300 W.O.G

SELF-CLEANING

CAPABILITY

WELD-FREE QUICK-CONNECT ENDS

STRAIGHT FLOW PATH . **GROOVED-END CHECK VALVE**

SHORT,

- 2" to 12"
- 300 W.O.G

(CV31G-UL)

LARGE STRAINING

CAPACITY

STANDARD GEAR OPERATOR ON ALL SIZES

FULLY-AUTOMATIC SPRING ASSISTED DISC

STANDARD ANTI-TAMPER **INDICATOR SWITCH**

WELD-FREE QUICK-CONNECT ENDS ·

GROOVED-END BUTTERFLY VALVE (BFV77G-UL)

- 2" to 12"
- 300 W.O.G

EPDM OR BUNA-N DISC TITAN FLOW CONTROL 910.735.0000 WWW.TITANFCI.COM Swing Check Valve
 Single Disc

• Ductile Iron • Size 2 ~12"

300 psi PRESSURE RATING!

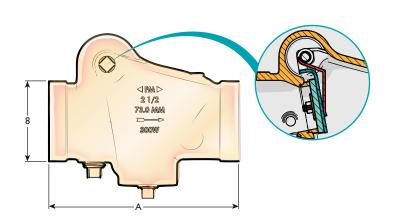
CV31G-UL

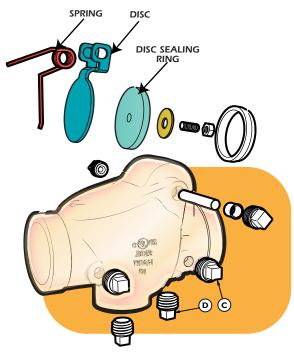
Our fire-line grooved end check-valve contains a fully-automatic, spring assisted disk. This internal disc design creates zero leak paths and closes at near zero flow velocity, helping all but eliminate water hammer. In addition, EPDM resilient soft seats, help maintain a bubble tight seal.





NSF/ANSI 61 NSF/ANSI 372





SEAT/SPRING TEMPERATURE RATINGS (2)

SEAT Temperature Range
EPDM -20 °F ~ 250 °F

SPRING Maximum Temperature
Series 300 Stainless Steel 450 °F

PRESSURE - TEMP RATING(1)

Pressure Class

WOG: (NON-SHOCK)

Ductile Iron A536

WO 9SI @ 100 °F

DIMENSIONS AND PERFORMANCE DATA(1)

SIZE | IN 10 250 12 300 2 50 3 80 4 100 5 125 6 150 200 6.75 7.25 7.75 8.25 9.75 12.75 14.61 18.00 21.06 **A** DIMENSION mm 171 184 197 210 248 324 371 457 535 2.37 2.87 3.50 4.50 5.56 6.63 8.63 10.75 12.75 in **B** DIMENSION mm 73 114 89 141 168 219 273 60 324 in 3/8 3/8 3/8 1/2 1/2 1/2 1/2 1/2 1/2 **C** DIMENSION 10 10 10 15 15 15 15 15 15 1/2 1/2 1/2 1/2 1/2 1/2 in 1/2 1/2 1/2 **D** DIMENSION mm 15 15 15 15 15 15 15 15 15 7.25 8.00 10.3 16 21.75 35.6 60 115 167 **ASSEMBLED** WEIGHT 4.7 7.3 9.9 27.2 75.7 kq 3.3 3.6 16.2 52 112 140 250 390 700 1000 1800 3000 4200 Flow Coefficient

≤.25

≤ 25

≤.25

≤.25

≤.25

≤.25

≤.25

≤.25

≤.25

- Dimensions, weights, and flow coeifficients are for reference only. When required, request certified drawings.
- 2. Face to face values have a tolerance of ±0.06 in (±2.0 mm) for sizes 10" and lower and a tolerance of ±0.12 in (±3.0 mm) for 12" sizes.
- 3. Cracking pressure is for horizontal installations only. For vertical installations, please consult factory.



Cracking Pressure (3)

• Y Strainer • Large Capacity

• Ductile Iron • Size 2 ~ 12"



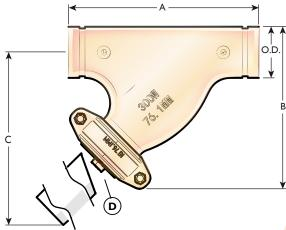
300 psi PRESSURE RATING!

YS58G-UL

Our Fire-Line grooved end Y- Strainer is complete with quick connect ends. High pressure tested and quick install brought to you by Titan Flow Control. Our Grooved-End Strainers comply with AWWA standard C606 couplings.

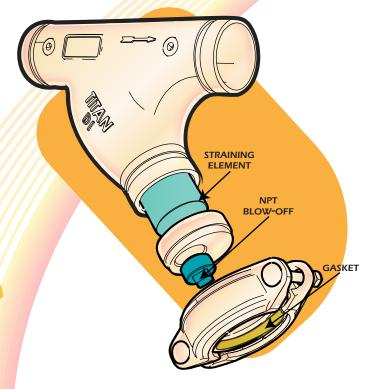


NSF/ANSI 61 NSF/ANSI 372



SCREEN AREAS										
Size	Perf. Size	Free Flow Area								
2" ~ 2-1/2	5/32"	48%								
3" ~ 4"	13/64"	53%								
5"	15/64"	58%								
6" ~ 12"	1/4"	56%								

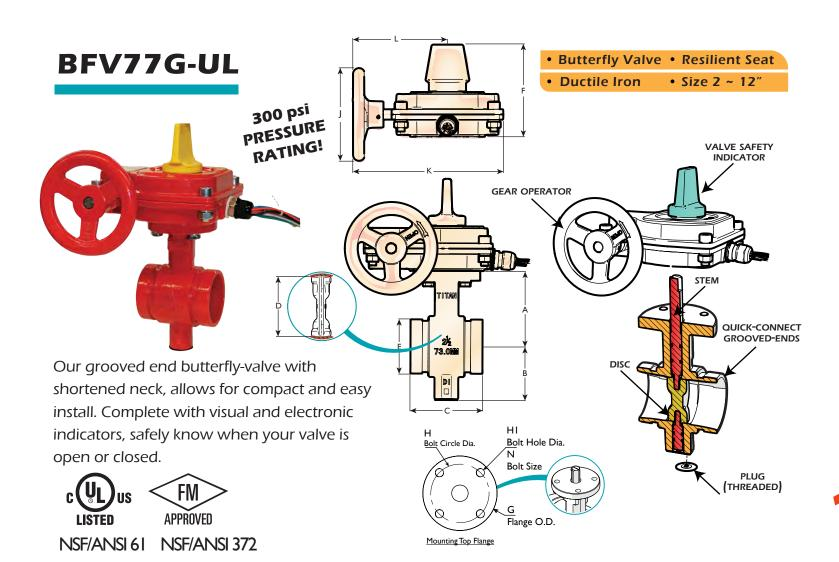
PRESSURE -	TEMP RATING
A536	2" ~ 12"
WOG: (NON-SHOCK)	300 PSI @ 100 °F



	DIMENSIONS AND PERFORMANCE DATA(1)									
SIZE IN		2 50	2 ½ 65	3 80	100	5 125	6 150	8 200	10 250	12 300
O.D. DIMENSION	in	2.38	2.88	3.50	4.50	5.56	6.63	8.63	10.75	12.75
OVERALL	mm	60.3	73.0	88.9	114.3	141.3	168.4	219.1	273.1	323.9
A DIMENSION FACE TO FACE (FLAT) (2)	in	9.75	10.75	11.75	14.25	16.50	18.5	24.00	27.00	30.00
	mm	248	273	298	362	419	470	610	686	762
CENTERLINE TO BOTTOM	in	6.69	7.28	8.15	10.00	11.25	13.38	16.54	19.00	22.84
	mm	170	185	207	255	286	340	420	482	580
	in	10.10	10.60	11.60	15.0	16.25	19.50	26.00	32.20	35.70
SCREEN REMOVAL	mm	257	270	295	381	413	495	660	818	907
D NPT PLUG	in	1	1	1	1	11/2	11/2	11/2	11/2	11/2
BLOW-OFF	mm	25	25	25	40	50	50	50	50	50
APPROXIMATE ASSEMBLED WEIGHT	lb	8.3	13.7	20.2	33.6	48.1	72.2	156.2	239.4	351.6
	kg	3.8	6.2	9.2	15.3	21.8	32.7	70.9	108.6	159.5
Flow Coefficient	c_v	70	75	165	340	500	700	1330	2000	2900
	'									

1. Dimensions and weights are for reference only. When required, request certified drawings.
2. Face to face values have a tolerance of ±0.06 in (±2.0 mm) for sizes 10" and lower and a tolerance of ±0.12 in (±3.0 mm) for sizes 12" and larger.





SIZE IN		2 50	2 ½ 65	80	100	5 125	6 150	8 200	10 250	12 300
A DIMENSION CIR. LINE TO TOP (2)	in mm	3.50 89	4.00	4.30	5.00 128	5.55	6.00	7.25 184	8.50 216	10.00
B DIMENSION CTR. LINE TO BOTTOM	in mm	2.56 65	2.80	3.19 81	3.74 95	4.37	5.24	6.46	7.72	8.90 226
C DIMENSION FACE TO FACE	in mm	3.19 81	3.82	3.82	4.57 116	5.83 148	5.83 148	5.24	6.26	6.50 165
D DIMENSION DISC	in mm	1.98 50	2.39	2.99 76	3.88	4.83	5.83 148	7.83	9.92	11.83
E NPT PLUG END DIAMETER	in mm	2.37	2.87	3.50 89	4.50 114	5.56 141	6.63 168	8.63 219	10.75 273	12.75 324
F DIMENSION ACTUATOR HEIGHT OVERALL	in mm	4.82 122.5	5.19 132.0							
G DIMENSION MOUNT FLANGE DIAMETER	in mm	3.54 90	3.54 90	3.54 90	3.54 90	3.54 90	3.54 90	4.92 125	4.92 125	4.92 125
H DIMENSION MOUNT FLANGE B,C,D	in mm	2.75 70	2.75 70	2.75 70	2.75 70	2.75 70	2.75 70	4.00 102	4.00 102	4.00 102
H1 DIMENSION BOLT HOLE DIAMETER	in mm	0.394 10	0.394 10	0.394 10	0.394 10	0.394 10	0.394 10	0.472 12	0.472 12	0.472 12
N-Ø DIMENSION BOLT DIA. SIZE (5)	in mm	5/16-18 M8	5/16-18 M8	5/16-18 M8	5/16-18 M8	5/16-18 M8	5/16-18 M8	3/8-16 M10	3/8-16 M10	3/8-16 M10
ASSEMBLED WEIGHT APPROXIMATE	lb kg	16.31 7.4	17.63 8.0	18.30 8.3	21.38 9.7	26.50 12.0	34.61 15.7	44.53 202	62.83 28.5	91.5 41.5
Flow Coefficient FULLY OPEN	c _v	145	225	325	590	1125	1950	3250	5000	7500

DIMENSIONS AND PERFORMANCE DATA(1)

- Dimensions, weights, and flow coefficients are provided for reference only. When required, always request certified drawings.
 Face to face values have a tolerance of ±0.06
- in (±2.0 mm) for sizes 10" and lower and a tolerance of ±0.12 in (±3.0 mm) for 12".
- 3. Additional accessories and technical data available, please refer to sheets Spec BFVT & BFVA for information.
- 4. Larger sizes and various styles available, contact factory for details.
- 5. Number of Bolts for sizes 2" ~ 12" is Four (4).

TECHNICAL SPECIFICATIONS

EPDM

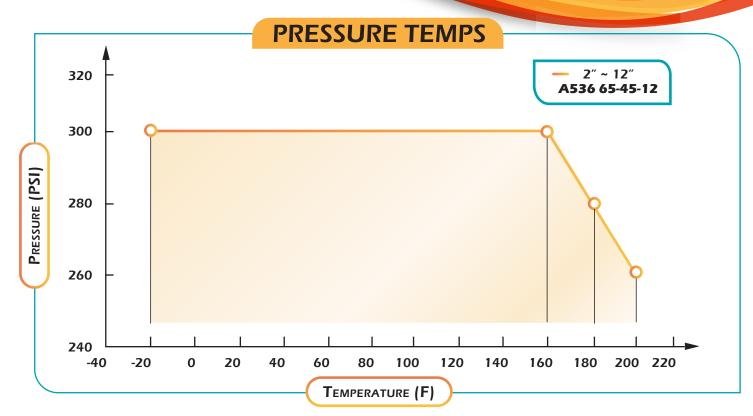
Titan's Fire-Line boasts EPDM seats and O-rings. EPDM is likely the most water resistant rubber available. EPDM has good resistance to mild acids, alkalis, ketones, alcohols, and other polar solvents.



COVER DESIGN

Cover's Quick-Connect ends allow for easy maintenance and screen install. Rigid couplings are designed in accordance with AWWA C606 Standard. Rigid couplings help reduce movement and rotation after installation.





Titan Flow Control, Inc has multiple designs and specifications available upon request. Contact us for MORE INFORMATION.

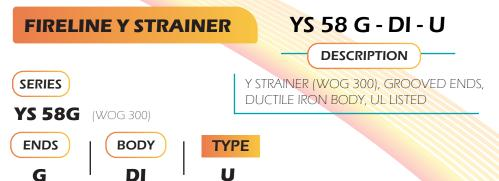
- YS58-UL (FLANGED) WYE STRAINER
- CV41-UL CHECK VALVES
- BF75 ~ BF76-UL LUG & WAFER BUTTERFLY VALVES





FIRELINE ORDERING CODES

ORDERING CONFIGURATIONS FOR TITAN FCI FIRE-LINE PRODUCTS ARE DETAILED HERE:



(UL Listed)

FIRELINE CHECK VALVE

(Ductile Iron)

(Grooved)

CV31 G - DI - S - S - 2 - S - U

DESCRIPTION

SINGLE DISC, SWING CHECK VALVE (WOG 300), GROOVED ENDS,
DUCTILE IRON BODY, STAINLESS STEEL DISC, STAINLESS STEEL SHAFT,
EPDM SEAT, STAINLESS STEEL SPRING, UL LISTED



FIRELINE BUTTERFLY VALVE

BFV 77 G - DI - 2 - S - 2 - S - U

DESCRIPTION





